How to Apply for a Permit

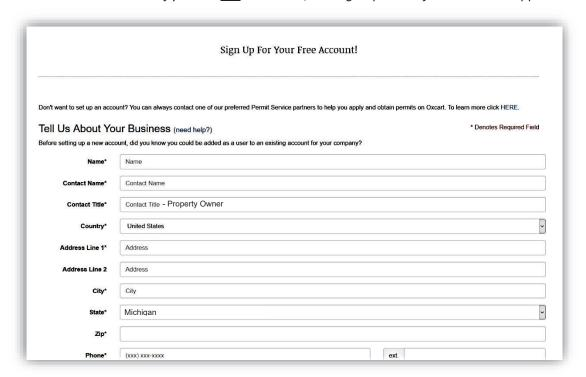
Oversize/Overweight and Right-of Way

Including Residential & Commercial Driveway, Address, Land Split, Utility, and Miscellaneous Permits

Go to the Oxcart Website: https://www.oxcartpermits.com/ Click on APPLICANT signup



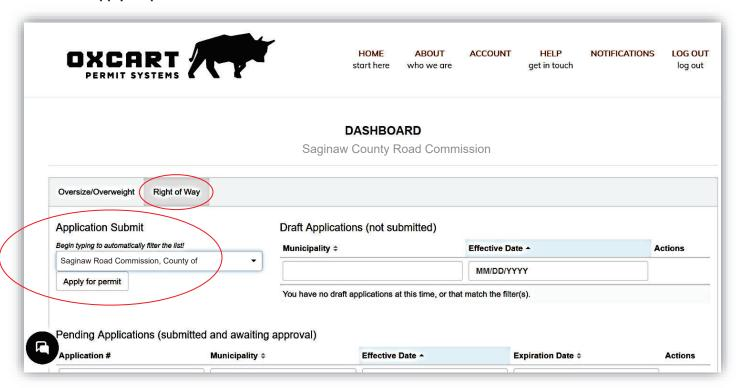
Fill out the information - even if you are not a Business, this sign-up is also for Residential Applicants.



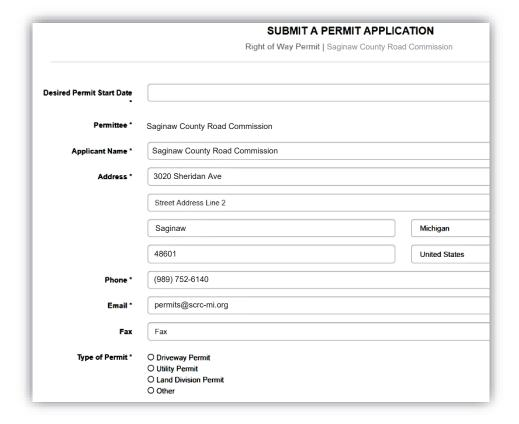
Now that you are logged in, you can apply for a permit.

On the **Right of Way Dashboard**, under the **Application Submit** area, type: *Saginaw County Road Commission* in the **Select municipality** box

Click Apply for permit



Fill out your contact information, then select and fill out the appropriate application form.



Processing Time

Permits will usually be processed and issued within 10 business days from the date received, provided that all required information is received at the time of application. Incomplete applications will be delayed or not processed until all required information is received. Additional processing time may be needed for complicated applications, heavy application volume, reduced staffing levels, or Road Commission priorities.

Payment

Once a permit is approved, the applicant will receive an e-mailed invoice that must be paid with a charge card before the permit can be viewed.

Permit fees can be found on our website www.scrc-mi.org/right-of-way/